

Agenda Item No. (10)

To: Finance-Auditing Committee/Committee of the Whole

Meeting of May 23, 2024

From: Joseph M. Wire, Auditor-Controller

Denis J. Mulligan, General Manager

Subject: MONTHLY REVIEW OF GOLDEN GATE BRIDGE TRAFFIC/TOLLS

AND BUS AND FERRY TRANSIT PATRONAGE/FARES (FOR TEN

**MONTHS ENDING APRIL 2024)** 

## **Recommendation**

There is no recommendation associated with this item.

## **Summary**

The report provides the Bridge traffic/tolls and transit patronage/fares for ten months ending April 30, 2024, for the Committee's information. The schedule compares categories of Bridge traffic, tolls, transit, patronage, and fares for the period of April 30, 2024.

Ap	ril	20	124
~ U		~	14-

Categories of Traffic	No. of South Bound Crossings	Percentage of Traffic		
2 axle vehicles	1,298,332	95.4%		
3+ axle vehicles	7,684	0.6%		
Discount – Carpools	45,955	3.4%		
Non-revenue	8,689	0.6%		
Total Traffic	1,360,660	100.0%		

<sup>(1)</sup> Discount - Other Includes GGB Persons With Disabilities program (PWD), Marin and Sonoma Airporter buses.

Note: Beginning July 2021, historical data reflects the counts and categorization as previously reported.

### **Fiscal Impact**

There is no fiscal impact as this report is informational.

Attachments

THIS PAGE INTENTIONALLY LEFT BLANK

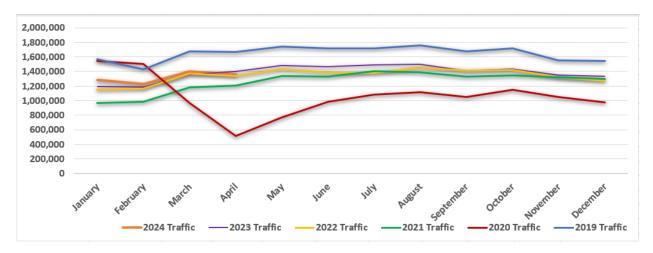
# GOLDEN GATE BRIDGE, HIGHWAY & TRANSPORTATION DISTRICT

	_	Actual FY22/23	Adj. Budget FY23/24	Actual FY23/24	FY22/23 Actl FY23/24 Actl	FY23/24 Actl FY23/24 Bdgt	_		Actual FY22/23	Adj. Budget FY23/24	Actual FY23/24	FY22/23 Actl FY23/24 Actl	FY23/24 Actl FY23/24 Bdgt
	TRAFFIC SO	OUTHBOUNI	)				TOLL RE	VEN	NUE				
	July	1,379,116	1,462,225	1,486,936	8%	2%	July	\$	12,051,411	\$ 12,798,543	\$ 13,915,317	15%	9%
	August	1,456,006	1,466,926	1,497,507	3%	2%	August	\$	12,765,299	\$ 12,837,277	13,761,836	8%	7%
4	September	1,409,294	1,419,864	1,407,496	0%	-1%	September	\$	12,815,323	\$ 12,449,489	\$ 12,960,142	1%	4%
	October	1,419,700	1,430,348	1,434,537	1%	0%	October	\$	12,238,069	\$ 12,535,876	\$ 13,712,363	12%	9%
	November	1,319,036	1,328,929	1,346,604	2%	1%	November	\$	12,150,046	\$ 11,700,197	\$ 12,370,606	2%	6%
	December	1,274,482	1,299,041	1,333,723	5%	3%	December	\$	11,353,053	\$ 11,453,923	\$ 12,164,171	7%	6%
	January	1,195,666	1,204,633	1,280,149	7%	6%	January	\$	11,276,473	\$ 10,676,021	\$ 11,975,893	6%	12%
	February	1,187,067	1,215,970	1,227,483	3%	1%	February	\$	10,753,353	\$ 10,769,432	\$ 11,168,480	4%	4%
	March	1,360,415	1,370,618	1,403,461	3%	2%	March	\$	11,595,875	\$ 12,043,712	\$ 13,147,712	13%	9%
	April	1,403,141	1,427,792	1,360,660	-3%	-5%	April	\$	12,773,465	\$ 12,514,817	\$ 12,829,287	0%	3%
M	TOTAL	13,403,923	13,626,346	13,778,556	2.8%	1.1%	TOTAL	\$	119,772,367	\$ 119,779,287	\$ 128,005,807	6.9%	6.9%
	RIDERSHIP	,					FARE RE	VEN	NITE.				
	July	109,093	114,260	120,493	10%	5%	July	\$	606,324	\$ 635,478	\$ 713,894	18%	12%
	August	121,184	123,343	135,400	12%	10%	August	\$	681,813	685,993	720,714	6%	5%
40	September	115,109	115,057	125,066	9%	9%	September		632,140	639,911	605,606	-4%	-5%
(n	October	115,324	118,581	128,021	11%	8%	October	\$	635,300	659,511	736,581	16%	12%
	November	102,624	105,118	106,401	4%	1%	November	\$	535,815	584,633	556,069	4%	-5%
	December	91,699	98,295	101,984	11%	4%	December	\$	423,715	546,686	645,068	52%	18%
	January	97,628	108,046	113,382	16%	5%	January	\$	308,069	\$ 600,918	\$ 595,284	93%	-1%
M	February	97,499	99,667	108,371	11%	9%	February	\$	737,502	554,315	\$ 576,609	-22%	4%
	March	109,892	114,879	121,606	11%	6%	March	\$	674,280	\$ 638,919	\$ 615,342	-9%	-4%
	April	111,240	112,116	123,033	11%	10%	April	\$	604,580	\$ 623,553	\$ 654,261	8%	5%
	TOTAL	1,071,292	1,109,362	1,183,757	10.5%	6.7%	TOTAL	\$	5,839,538	\$ 6,169,917	\$ 6,419,428	9.9%	4.0%
	RIDERSHIP	<b>)</b>					FARE RE	VEN	NUE				
	July	121,856	128,251	162,860	34%	27%	July	\$	1,217,231	\$ 1,227,362	\$ 1,591,953	31%	30%
	August	123,908	130,411	156,925	27%	20%	August	\$	1,148,306	\$ 1,248,030	\$ 1,494,473	30%	20%
	September	108,920	113,588	122,889	13%	8%	September		1,021,315	1,087,035	1,063,702	4%	-2%
	October	97,834	102,968	116,477	19%	13%	October	\$	866,526	985,407	1,120,864	29%	14%
	November	76,211	80,211	93,507	23%	17%	November	\$	683,265	767,615	\$ 833,348	22%	9%
	December	59,954	62,352	79,526	33%	28%	December	\$	476,638	\$ 596,710	\$ 871,345	83%	46%
	January	56,560	58,822	83,547	48%	42%	January	\$	386,702	562,930	707,016	83%	26%
	February	69,248	65,175	82,462	19%	27%	February	\$	647,737	\$ 623,728	679,581	5%	9%
Ш	March	76,711	79,374	101,175	32%	27%	March	\$	607,397	759,609	\$ 922,816	52%	21%
匝	April	111,130	110,718	119,805	8%	8%	April	\$	1,301,590	\$ 1,059,575	\$ 1,120,419	-14%	6%
	TOTAL	902,332	931,870	1,119,173	24.0%	20.1%	TOTAL	\$	8,356,707	\$ 8,918,001	\$ 10,405,517	24.5%	16.7%

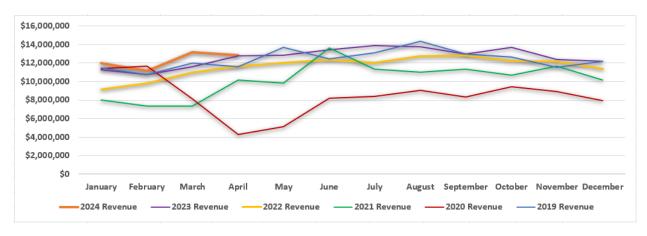
THIS PAGE INTENTIONALLY LEFT BLANK

# **Bridge:**

## **Traffic**

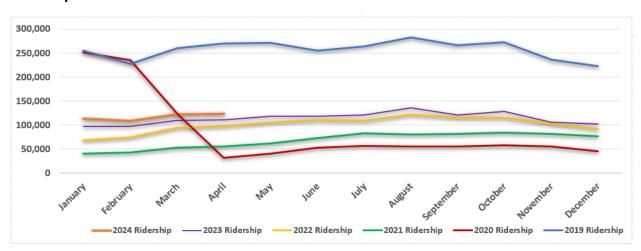


## Revenue



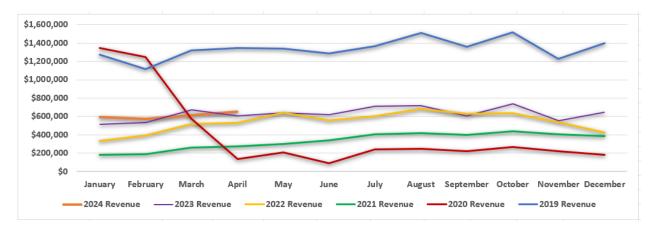
# **Bus:**

# Ridership



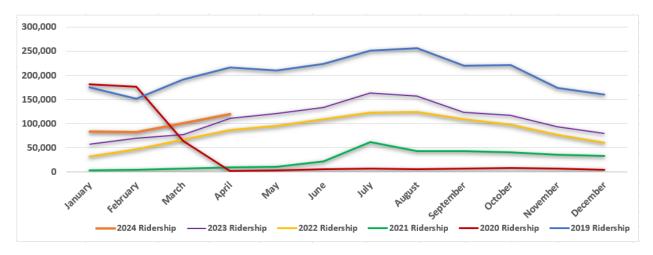
# **Bus:**

### Revenue

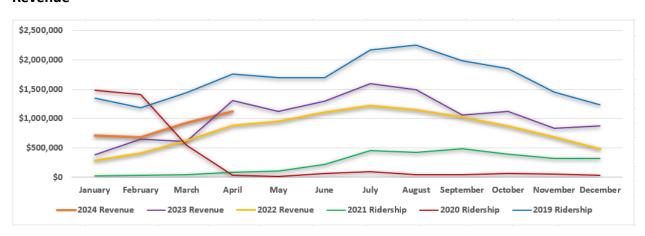


# **Ferry:**

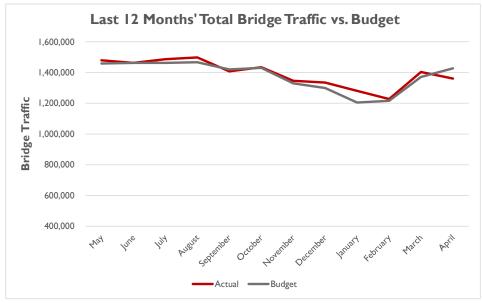
# Ridership

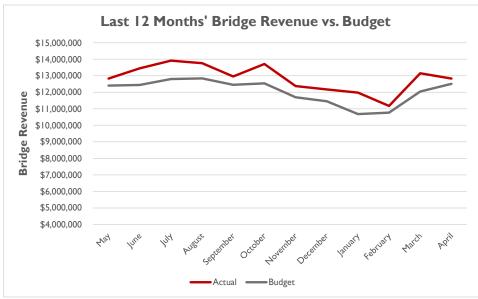


### Revenue

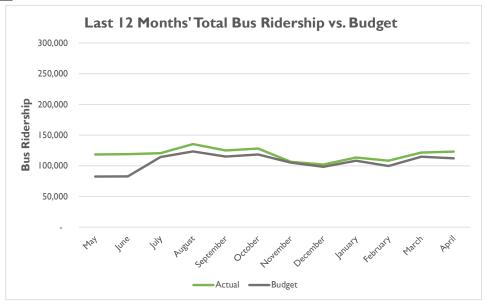


### **Bridge:**

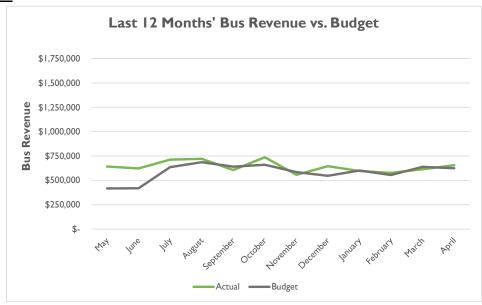




## **Bus:**



### **Bus:**



# Ferry:

